



• •

SAN JOSÉ · EVERGREEN Community College District

2023-2024 ADOPTED BUDGET Report

SEPTEMBER 12, 2023

Evergreen Valley College

San José City College

Community College Center for Economic Mobility

San José – Evergreen Community College Extension at Milpitas

District Services

2023-2024 ADOPTED BBBBBBBB Report

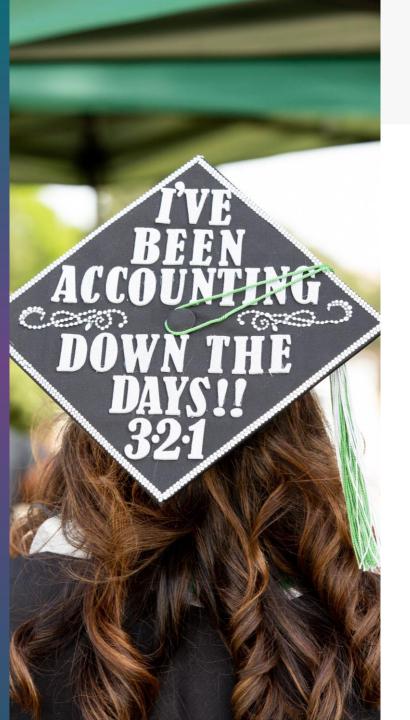
PRESENTED TO THE BOARD OF TRUSTEES SEPTEMBER 12, 2023

Ken Stoppenbrink *Interim Vice Chancellor, Administrative Services*

Prepared in collaboration with Fiscal Services and Business Services Staff



•••



FUND BALANCE CHANGES GENERAL FUND 10

• • •
• • •
• •
• •
• •
• •
• •
• •
• •
• •
• •

3

FY 2022-23

Beginning Tentative Budget Fund Balance: (06/13/23)	\$35,317,685
 Revenue FY 2023: Additional revenue after closing of the books Property Tax Indirect Revenue 	\$6,097,393
 Expenses FY 2023: Additional expenses after closing of the books Bad-debt Expense Other Outgo Other and Operating Expenses & Services 	(\$4,221,320)
REVISED TENTATIVE ENDING FUND BALANCE: 09/12/23	\$37,193,758
	san josé•evergreen



NEW EXPENDITURES FROM TENTATIVE BUDGET GENERAL FUND 10

FY 2023-24	
District Foundation:	(\$924,395)
Salary Adjustment for Collective Bargaining Agreements:	(\$4,000,000)*
Other and Operating Expenses & Services:	\$895,345
Bad debt write off – FY 2023-24:	(\$3,000,000)
NEW EXPENDITURES TOTAL:	(\$7,029,050)

*Negotiations not yet completed



••

• •



NEW ENDING FUND BALANCE GENERAL FUND 10

•	٠	٠	٠	
•	٠	٠	٠	
		•	•	
		٠	٠	
		٠	٠	
		•	•	

FY 2023-24

Revised Ending Fund Balance	• \$37,193,758
Surplus	+ \$4,375,626
Adjusted Fund Balance	= \$41,569,384
Revenue Adjustments	
(new revenue from tentative budget)	+ \$764,583
(new revenue from tentative budget) Expenditures Adjustments (new expenditures from tentative budget)	+ \$764,583 - \$7,029,050
Expenditures Adjustments	






BALANCED ADOPTED BUDGET GENERAL FUND 10

•	٠	•	•
•	٠	٠	•
		•	•
		٠	•
		٠	•
		•	•

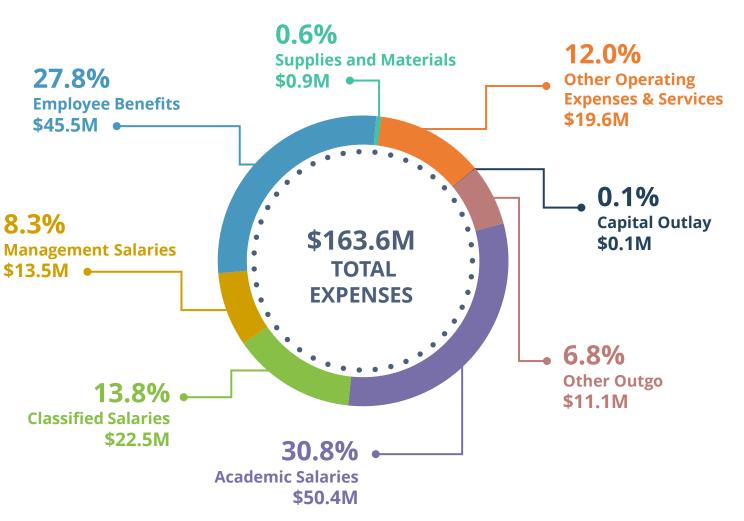
Beginning Fund Balance	• \$37,193,758	BALANCED
Total Revenues	+ \$161,699,874	BUDGET Zero Net Change in Fund Balance Difference between "FY 2023-24 Beginning Fund
Total Expenditures	(\$161,699,874)*	Balance Tentative Budget" and "FY 2023-24 Ending Fund Balance Adopted Budget"
Ending Fund Balance	\$37,193,758 23.00%	

* Total Expenditures includes discount factor





EXPENSES BY CATEGORY FUND 10

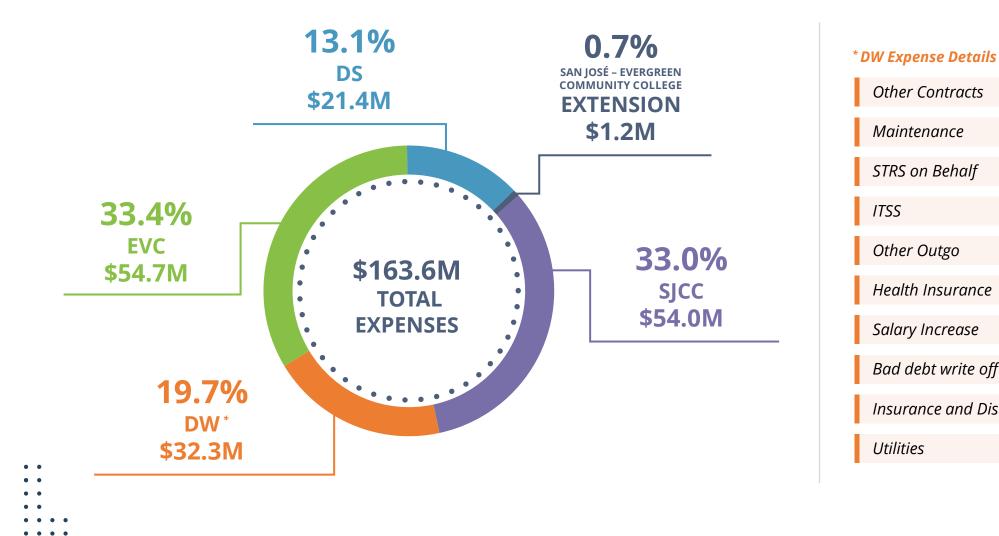




••

• •

EXPENSES BY LOCATION FUND 10



Other Contracts	
Maintenance	
STRS on Behalf	

Maintenance	\$700K
STRS on Behalf	\$4M
ITSS	\$2.075M
Other Outgo	\$6.7M
Health Insurance	\$1.6M
Salary Increase	\$4M
Bad debt write off	\$3M
Insurance and District Operations	\$1.25M
Utilities	\$5.8M

• • • •

• •

8

\$3.175M

\$7004

- • •
- •
 - •
- ••
- ••
- •



SAN JOSÉ · EVERGREEN Community College District

QUESTIONS?

- • • • • • • •
- • •